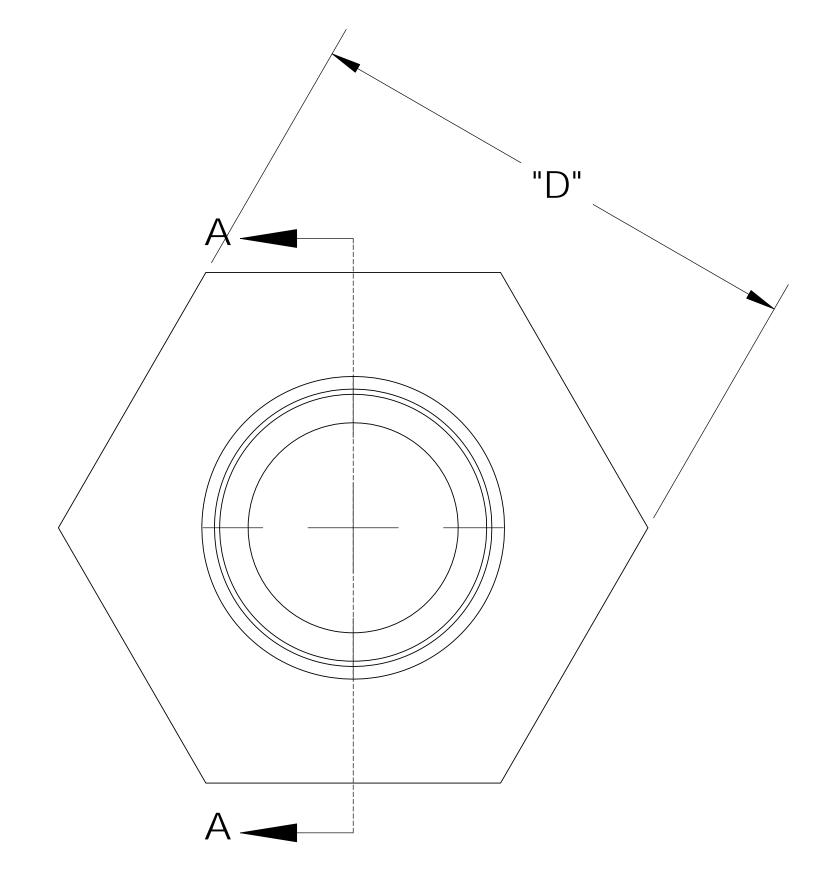
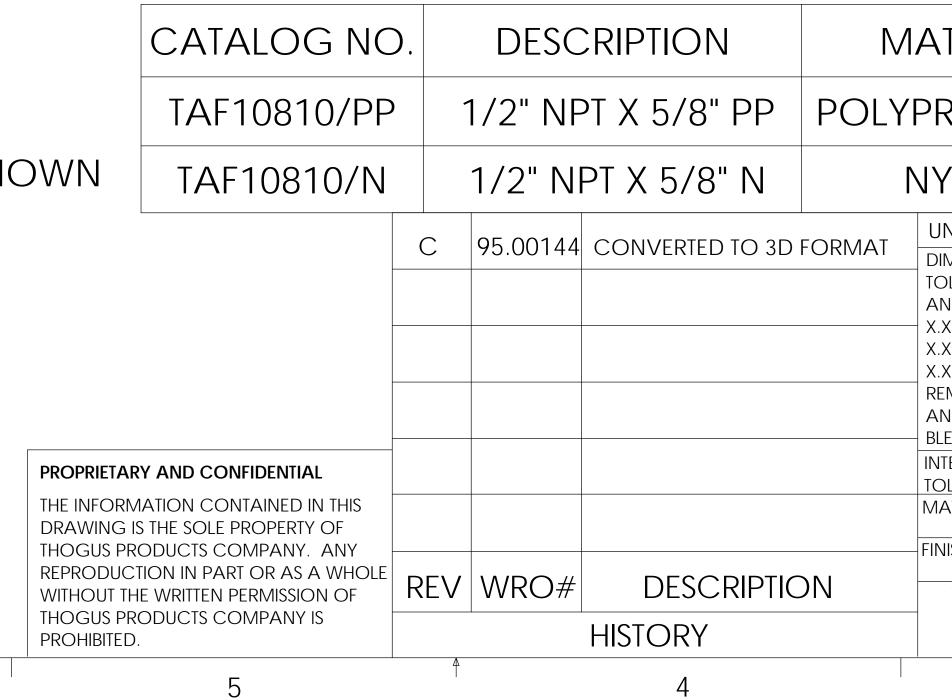


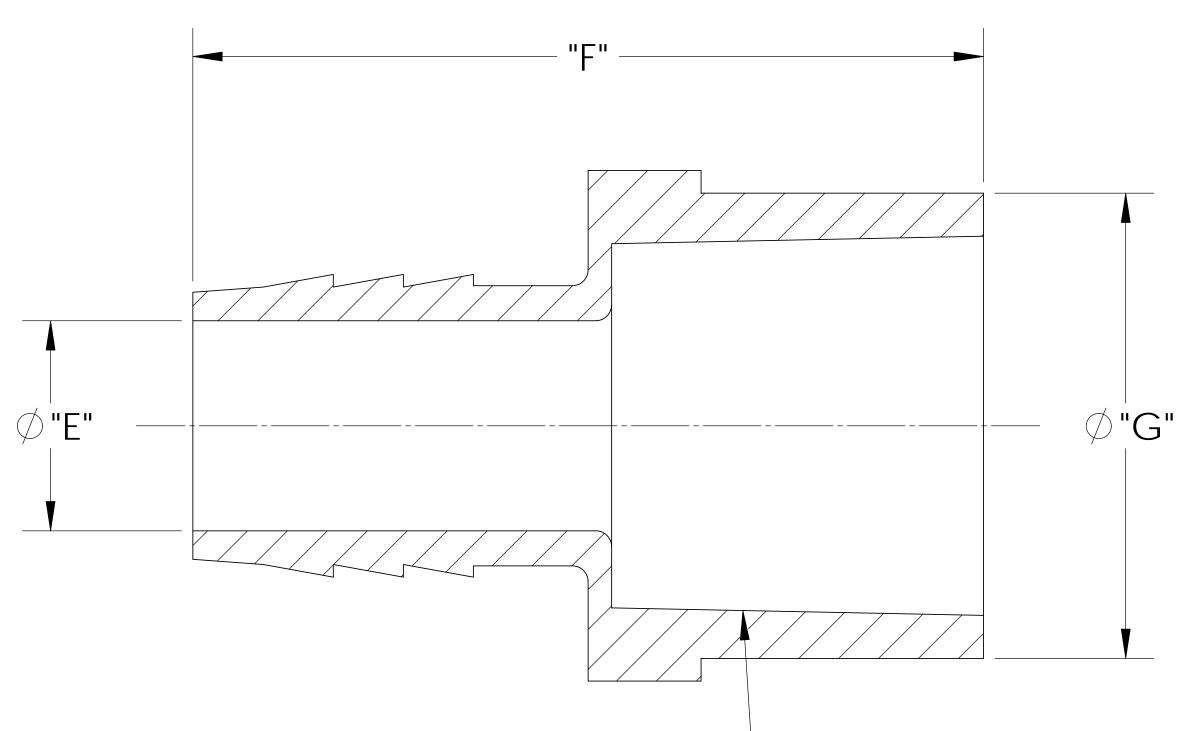
UNCONTROLLED IF PRINTED; CONTROLLED DOCUMENTS LOCATED IN IQMS DOCUMENT CONTROL





SHOWN

Ø"C"



SECTION A-A

-FEMALE 1/2"-14 NPT

ATERIAL	DIM	"A"	DIM "B"		DIM "C"		DIM	1 "D"	DIM "E"	DIM "F	" DIN	Л
ROPYLENE .86		5	.615			.660	1.	12	.460	1.73	1.	С
YLON	.875		.620		.670		1.	13	.465	1.75	1.	С
UNLESS OTHERWISE SPECIFIED:				NAN	ME DATE							
DIMENSIONS ARE IN INCHES TOLERANCES: ANGULAR: ±0.5° X.X = ± 0.1 X.XX = ± 0.05 X.XXX = ± 0.015 REMOVE ALL SHARP EDGES AND BURRS BLEND ALL RADII TO 0.01IN		DRAWN		JRI	M	05/24/11						-
		CHECKED		KD	IJ	5/24/11	Thogus You think it, we can make it					
		ENG APPR.				xx/xx/xx		33490 F	PIN OAK, AV(	on lake, o	H 44012	) 
		MFG APPR.				XX/XX/XX	TITLE:	1 / Դ"			, ב /סי	11
		Q.A.			XX/XX/X		1/2" NPT FEMALE X 5/8"					
NTERPRET GEOMETRIC	COMMENTS:					BARB ADAPTER						
MATERIAL: PP, N						SIZE	DWG	G. NO.			R	
INISH: NA	-				<b>B</b> TAF10810 (					(		
THIRD ANGLE PROJECTION:		1										
		DO NOT SCALE DR				NG	SCALE: 2:1		MASS:	S	HEET 1	(
3	2								1			

